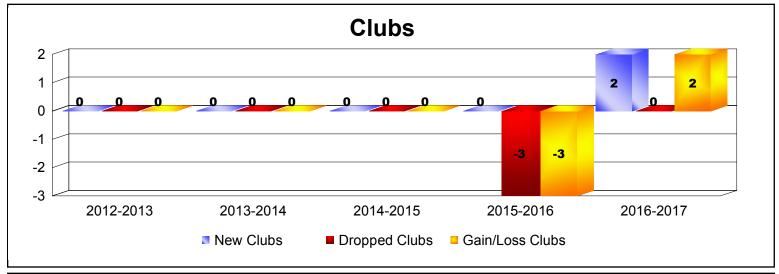
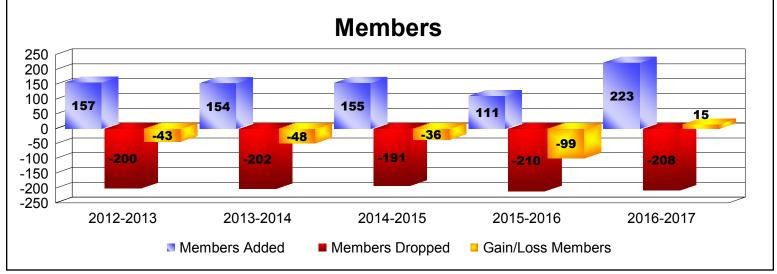
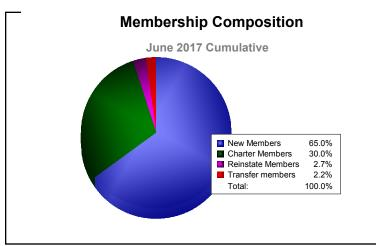
District 31 L

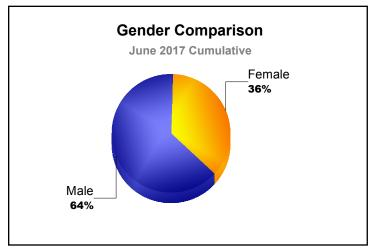
As of June 2017 Cumulative

Year	New Clubs	Dropped Clubs	Gain/ Loss Clubs	New Members	Charter Members	Reinstate Members	Transfer Members	Total Member Added	Total Members Dropped	Gain/ Loss Members
2012-2013	0	0	0	124	12	8	13	157	-200	-43
2013-2014	0	0	0	122	2	23	7	154	-202	-48
2014-2015	0	0	0	126	5	7	17	155	-191	-36
2015-2016	0	-3	-3	101	0	2	8	111	-210	-99
2016-2017	2	0	2	145	67	6	5	223	-208	15
Average	0	-1	0	124	17	9	10	160	-202	-42









MBR0065 Page 1 of 1 7/21/2017 12:51:42PM